

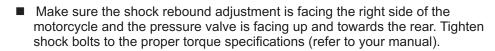
6911 Marlin Circle, La Palma, CA 90623 (714) 523-8700, Fax (714) 523-3220

465 Series Single Shock Supplement for Honda ST 1300

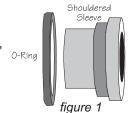
## Please read these instructions completely before starting!

Shouldered sleeves with O-rings should already be installed in the shock eye. If not, insert sleeves with O-rings in the top eye (see figure 1).

Mount the shock, referencing your authorized shop manual, noting the following important details:



Caution: The installed spring length must never be set shorter than 151mm (5.95") for the 465-1174 and 142mm (5.59") for the 465-1175 or shock damage may occur.



http://www.progressivesuspension.com

Inst# 3082-034 Rev B



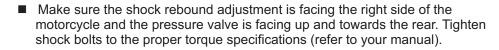
6911 Marlin Circle, La Palma, CA 90623 (714) 523-8700, Fax (714) 523-3220

465 Series Single Shock Supplement for Honda ST 1300

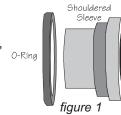
## Please read these instructions completely before starting!

Shouldered sleeves with O-rings should already be installed in the shock eye. If not, insert sleeves with O-rings in the top eye (see figure 1).

Mount the shock, referencing your authorized shop manual, noting the following important details:



Caution: The installed spring length must never be set shorter than 151mm (5.95") for the 465-1174 and 142mm (5.59") for the 465-1175 or shock damage may occur.



http://www.progressivesuspension.com